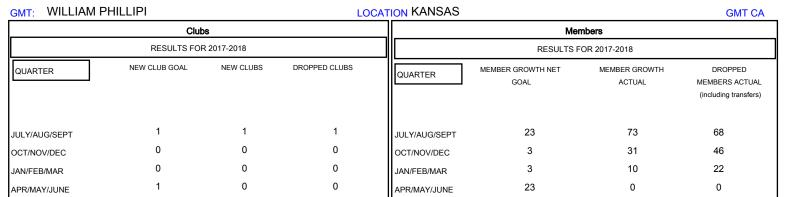
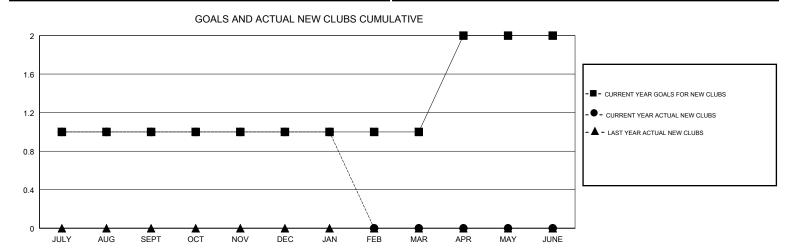


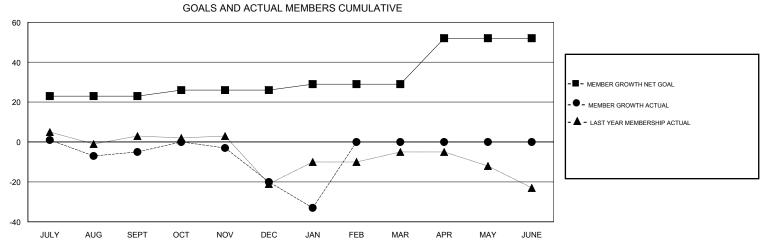
MONTHLY MEMBERSHIP PROGRESS REPORT

District 17 A

Results as of: 01/31/2018







DROPPED CLUBS: 1		36 CLUBS OF 84 ADDED 1 OR MORE NEW MEMBERS	GENDER DISTRIBUTION MALE 1,274 (69.81%) FEMALE 551 (30.19%)	
DROPPED MEMBERS			Women Percentage Fiscal Year Goal: 32%	
DECEASED	20	CLICK HERE FOR CUMULATIVE MEMBERSHIP DATA	TOTAL FAMILY UNIT MEMBERS	421
CLUB CANCELLED	1			214
OTHER	115		FAMILY MEMBERS PAYING HALF DUES	
TOTAL	136			